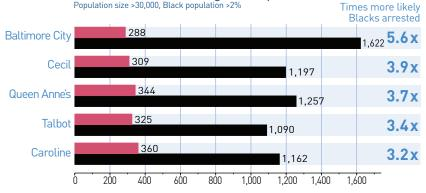
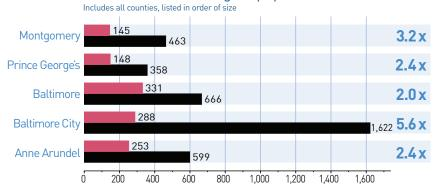
Maryland

Racial Disparities In Marijuana Possession Arrest Rates*

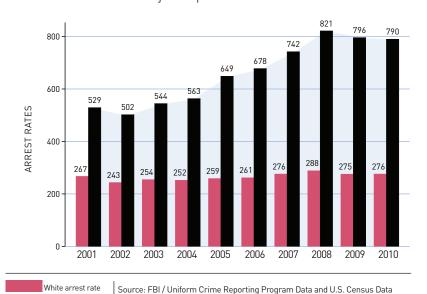
Counties with the largest disparities Population size >30,000, Black population >2%



Counties with the largest population



Statewide marijuana possession arrest rates 2001-2010



*All arrest rates are per 100,000 and based on 2010 data

Black arrest rate

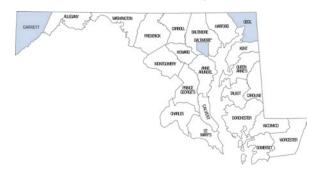
Blacks are times more likely than whites to be arrested for marijuana possession

Arrest Rates

790

276

All counties with racial disparities above the national average (3.73)



Cost

Money spent enforcing marijuana possession \$106,702,784

